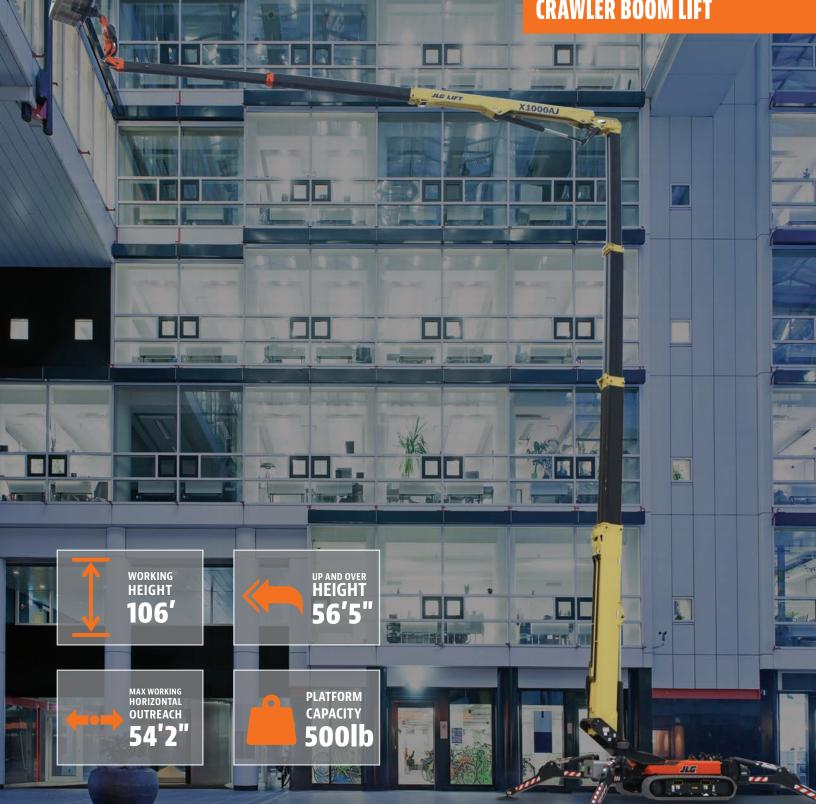
X1000AJ COMPACT CRAWLER BOOM LIFT

(ners







THE NEW X1000AJ EXPERIENCE MORE

More Access. More Capacity. More Stability.

The JLG X1000AJ compact crawler boom gives you a **106'** working height and **56' 5" up and over reach**, with an industry-leading **500 lb unrestricted platform capacity.**

The articulated column design allows for a maximum working envelope to access tight, hard to reach indoor and outdoor applications – **even below grade.**

The small footprint allows for compact storage and efficient shipping to and from sites.



LCD Color Control Panel

Clear cover protects from the elements
 while providing maximum visibility

Jug

 Lockable to deter theft and unauthorized use

Multi-Language functionality

Track Widening Capability

Expand for greater stability when traversing sloped ground and retract to a narrow width for traveling through doorways, narrow aisles

Multi-Position Outriggers

- Dual stabilization capabilities for use in standard and narrow workspaces
- One-touch self-leveling outriggers stabilize and level machine on up to a 10-degree drive slope



Class-leading Platform

500 lb capacity platform offering 25% larger usable space

SkyGuard[®] standard

Lightweight aluminum alloy construction for ease of removal

Castor wheels to push detached platform allows for passage through and into confined spaces

180-degree platform rotation

Full color remote control

Two Power Options

Kubota D902 diesel engine

Optional 76 V Lithium Ion battery for quiet and clean operation indoors



X1000AJ

Transport with Ease

Fork lifting pockets and heavy duty lifting hooks provide options for transporting the machine to, and around jobsites

Performance

| rerrormance | | | |
|-----------------------------------|----------------|-------------------------|--|
| Platform Height | 100 ft | 30.48 m | |
| Working Height | 106 ft | 32.30 m | |
| Max Working Horizontal Outrea | ch 54 ft 2 in | 16.50 m | |
| Up and Over Height | 56 ft 5 in | 17.2 m | |
| Platform Capacity | 500 lb | 227 kg | |
| Swing | 360° Non-0 | 360° Non-continuous | |
| Jib (Range of Articulation) | 180° (+85/- | 180° (+85/-95°) | |
| Platform Size (Standard Two Perso | on) 63 x 28 in | 1.60 x 0.71 m | |
| Overall Width | 47 in | 1.19 m | |
| Stowed Height | 6 ft 6 in | 1.98 m | |
| Stowed Length | 21 ft 3 in | 6.48 m | |
| Stowed Length w/out Basket | 19 ft 3 in | 5.80 m | |
| Track Length | 6 ft 10 in | 2.08 m | |
| Track Speeds (Diesel) | 1.1 mph | 1.8 km/h | |
| Track Speeds (Lithium Ion) | .8 mph | 1.3 km/h | |
| Max Approach Angles: | | | |
| Front | 18º (33%) | | |
| Rear | 16º (29%) | | |
| Leveling Capability | 16° | | |
| Gradeability | 28% | | |
| Maximum Ground Bearing Pressu | re 11.3 psi | .79 kg/cm ² | |
| Ground Bearing Pressure Outrigg | ers 58 psi | 4.1 kg/cm ² | |
| Outrigger Footprint (From Ou | ter Edge) | | |
| Total Stabilization Area | 18 ft 2 in x | 18 ft 2 in x 16 ft 5 in | |
| | | (5.49 x 5 m) | |
| Reduced Stabilization Area | | 22 ft x 12 ft 2 in | |
| | (6.71 x 3.71 | m) | |

| | (6.71 x 3.71 m) | |
|--|-----------------|----------|
| Weight (Diesel)* | 16,790 lb | 7,616 kg |
| Weight (Lithium Ion) | 17,064 lb | 7,740 kg |
| *Certain options or country standards increase weigh | t. | |

Standard Specifications

Power

| Diesel Engine: Kubota D902 | 21.6 hp | 16.1 kW |
|---|---------|---------|
| Fuel Tank Capacity | 6.6 gal | 25 L |
| Electric Motor | 76 V | 150 AH |
| Ontional [.] 76V Lithium Ion Battery | | |

Tracks

Standard Non-marking Tracks

Hydraulic System

| apacity | 21 gal | 80 L |
|---------|-------------|--------|
| C Motor | 120 V 60 HZ | 1.2 kW |

Standard Features

- Multi-position Outriggers
- Below Grade Capability
- Fork Lift Pockets + Heavy-duty Lifting Hooks
- 360-degree Non-continuous Swing
- 180-degree Platform Rotator
- 63 x 27 in Two Person Platform
- SkyGuard[®]

Individual Options

• Flashing Amber Beacon

Additional Options Available Via Aftermarket

- Single-Person 31 x 24 in Platform
- Black Deep-tread Tracks



Equipped For The Job

 Air and water line hookups at base of the machine supply to the platform for jobs such as window-washing or general maintenance/construction tasks that require the use of air-powered tools

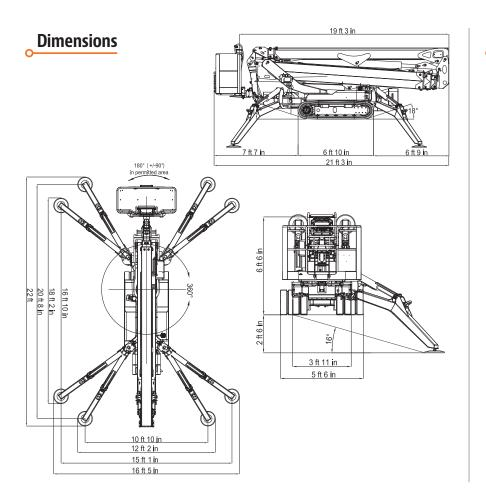


Compact To Travel
Compact, narrow footprint fits
through a double doorway



Exclusive QuikStik®

 Boom design delivers faster cycle speeds from ground to elevation — so you can get work done quickly and efficiently



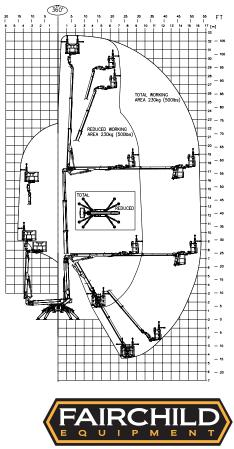
JLG Industries, Inc.

1 JLG Drive McConnellsburg, PA 17233-9533 Telephone 717-485-5161 Toll-free in US 877-JLG-LIFT Fax 717-485-6417 **www.jlg.com**

An Oshkosh Corporation Company



Reach Diagram



(844) 432-4724 fairchildequipment.com

